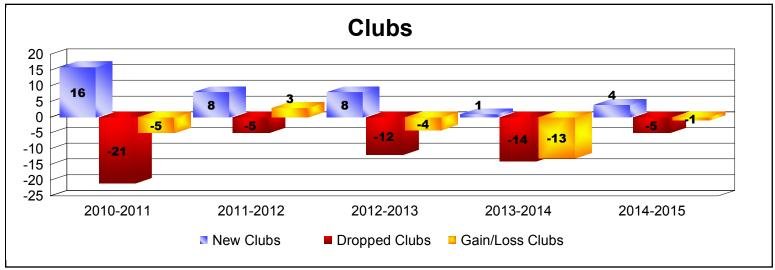
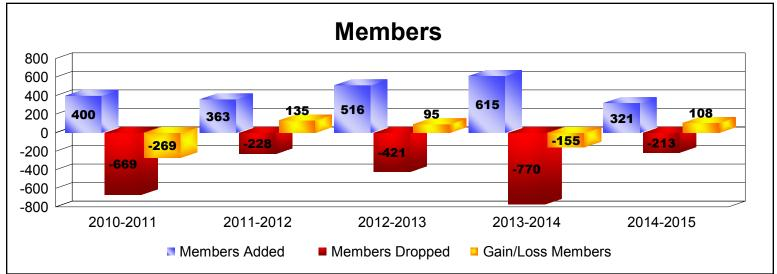
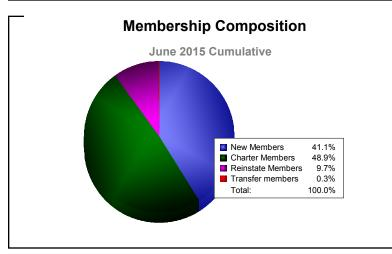
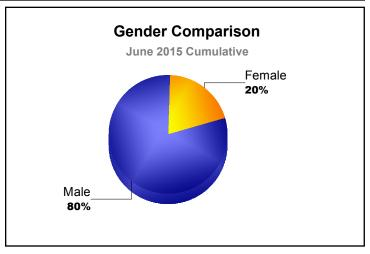
District 315B3 As of June 2015 Cumulative

Year	New Clubs	Dropped Clubs	Gain/ Loss Clubs	New Members	Charter Members	Reinstate Members	Transfer Members	Total Member Added	Total Members Dropped	Gain/ Loss Members
2010-2011	16	-21	-5	58	325	1	16	400	-669	-269
2011-2012	8	-5	3	107	178	74	4	363	-228	135
2012-2013	8	-12	-4	186	174	146	10	516	-421	95
2013-2014	1	-14	-13	131	348	128	8	615	-770	-155
2014-2015	4	-5	-1	132	157	31	1	321	-213	108
Average	7	-11	-4	123	236	76	8	443	-460	-17









MBR0065 Page 1 of 1 7/23/2015 9:09:36AM